lift it. specifications

specifications lift it.

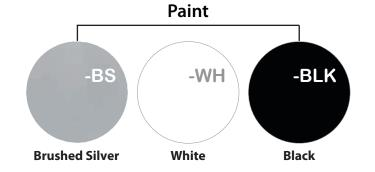
OFD-CI2DBLELBASE-

2 Stage Double Electric Height Adjustable Base











Smart L-type Products
Automatic Lifting













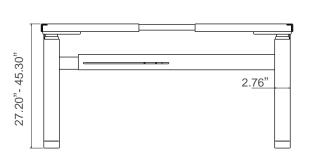


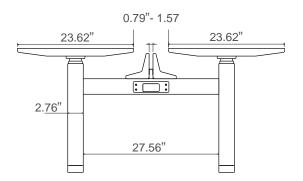


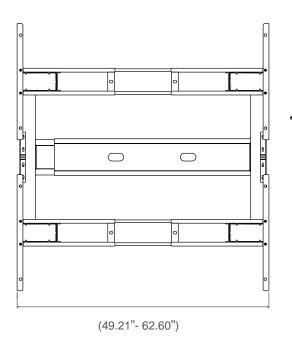
RoHS

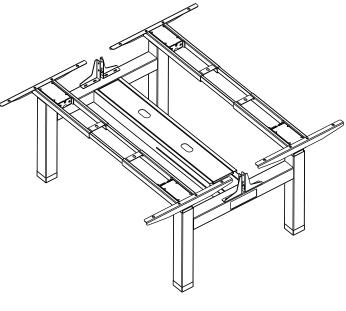
OFD-CI2DBLELBASE-

2 Stage Double Electric Height Adjustable Base









ТҮРЕ	DATA
Leg Shape	Square
Frame Height Adjustable Range	27.20" - 45.30" (Top adds 1.1")
Frame Adjustable Range	W(49.21-62.60")*D(23.62")
Foot Length Size	2.76" x 2.76"
Speed	1.6" /second
Maximum Lifting Capacity	264 lbs
Input	100-240V

28 we stock it.